ENCLOSURES



SE4W

SURFACE MOUNT

For Single-Gang Attenuators and Switches

GENERAL DESCRIPTION

The **SE4W** is a single-gang, steel, surface mount enclosure fitted with #6 cage nuts, one Wiremold knockout, and three (3) combination 1/2" & 3/4" conduit knock-outs. White powder coat finish.

INTENDED USE - Indoor	Environment
------------------------------	-------------

Surface Mount Installation Vertical Alignment

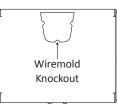
MECHANICAL SPECIFICATIONS

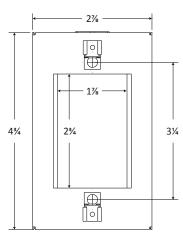
Access to Surface	2X #10 holes
Electrical Access	1-7/8" x 2-3/4" in Center of Enclosure
	1X Wiremold Knockout
	3X 1/2 & 3/4" Conduit Knockouts

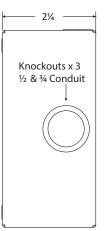
RECOMMENDED QUAM COMPONENTS

Single-Gang Attenuators	QC4-50, QC4-5000 QC10, QC10 CLASSIC, QC10P, QC10W
	QC20 QC101, QC101M
Single-Gang Switches	CIB3, CIB4









QUAM-NICHOLS COMPANY, INC. 234 East Marquette Rd. Chicago, IL. 60637 Tel: 1-800-NEED-NOW (800-633-3669) Fax: 1-888-NEED-NOW (888-633-3669) e-mail: NeedNow@QNC.com www.QuamSpeakers.com

Recommended construction sequences, installation instructions, and A&E Specifications are available in various formats in the QUAM Architects' and Engineers' Resources section on the web at: www.QuamSpeakers.com

© 2013 Quam-Nichols Company reserves the right to make changes and/or improvements to its products at any time and without notice.

